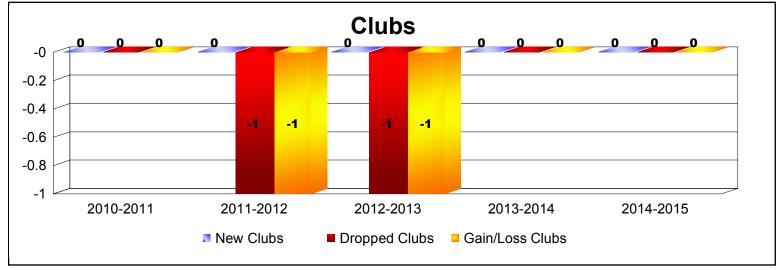
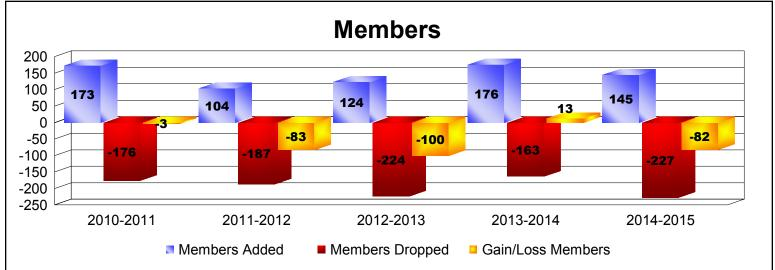
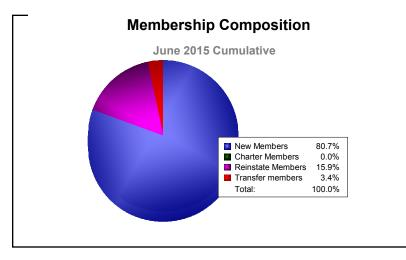
District 25 A

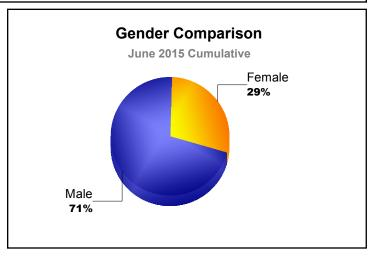
As of June 2015 Cumulative

Year	New Clubs	Dropped Clubs	Gain/ Loss Clubs	New Members	Charter Members	Reinstate Members	Transfer Members	Total Member Added	Total Members Dropped	Gain/ Loss Members
2010-2011	0	0	0	160	0	11	2	173	-176	-3
2011-2012	0	-1	-1	93	0	8	3	104	-187	-83
2012-2013	0	-1	-1	96	0	27	1	124	-224	-100
2013-2014	0	0	0	156	0	16	4	176	-163	13
2014-2015	0	0	0	117	0	23	5	145	-227	-82
Average	0	0	0	124	0	17	3	144	-195	-51









MBR0065 Page 1 of 1 7/23/2015 9:07:52AM